### **CDP SCORE REPORT - CLIMATE CHANGE 2023**



SEOJINCAM

Region Asia

Country/Area Republic of Korea

Questionnaire Transport OEMS

Activity Group Transportation equipment

The CDP Score Report allows companies to understand their score and indicate which categories require attention to reach higher scoring levels. This enables companies to progress towards environmental stewardship through benchmarking and comparison with peers, in order to continuously improve their Climate Change governance. Investors will additionally receive a copy of the CDP Score Report upon request. For further feedback please contact your account manager or your key CDP

contact.

#### Your CDP score

#### Average performance







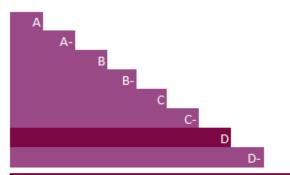


Transportation equipment

Asia

Global Average

#### UNDERSTANDING YOUR SCORE REPORT



SEOJINCAM received a D which is in the Disclosure band. This is lower than the Asia regional average of C, and lower than the Transportation equipment sector average of B.

Leadership (A/A-): Implementing current best practices

Management (B/B-): Taking coordinated action on climate issues

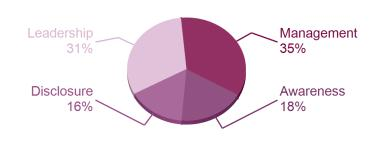
Awareness (C/C-): Knowledge of impacts on, and of, climate
issues

Disclosure (D/D-): Transparent about climate issues

#### **ACTIVITY GROUP PERFORMANCE**

**Transportation equipment** 

Your company is amongst 16% of companies that reached Disclosure level in your Activity Group.



A sample of A-list companies from your Activity Group:

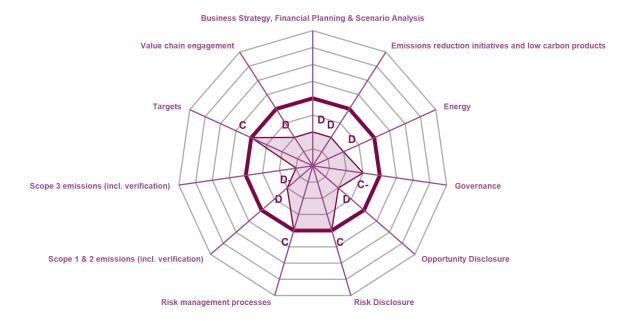
Ford Motor Company
Honda Motor Co., Ltd.
Hyundai Motor Co
Kawasaki Heavy Industries, Ltd.
SAAB AB

<sup>\*</sup>Please note that the peer group average scores are compiled with only investorrequested company scores

### **CDP SCORE REPORT - CLIMATE CHANGE 2023**



#### **CATEGORY SCORES**



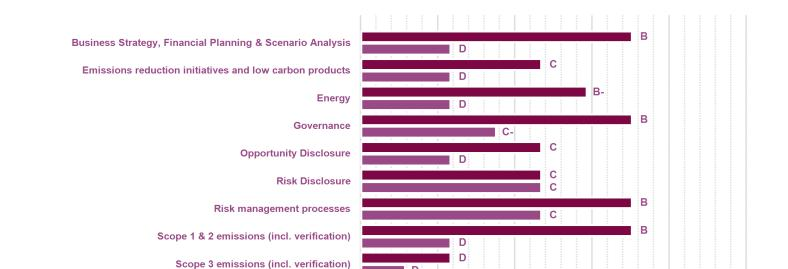
If a company scored a C or below, they will not have been scored for Management or Leadership points (the dark purple line represents this).

Please download the 'CDP Scoring Introduction' for more information.

Your Score

#### CATEGORY SCORES BENCHMARKING

**Activity Group Average** 



Scenario analysis No, and we do not anticipate doing so in the next two years

С

**Targets** 

Value chain engagement

Each category score in the bar chart represents the progression within each scoring level. Some categories have not been included for category score breakdown as either not enough questions feed into these categories to give a representative score or they are not scored at both Management and Leadership levels. Scoring categories are groupings of questions by topic. They are sub-groups of the 2023 questionnaire modules and are consistent across all sectors. Weighting applied to each category varies across sectors to highlight the areas most important to environmental stewardship in specific sectors.

To find out more about category weightings for each sector, please download the 'CDP Scoring Categories and Weighting' documents.

# CDP SUPPLIER ENGAGEMENT RATING REPORT 2023



#### **SEOJINCAM**

Region Asia

Country/Area Republic of Korea

Questionnaire Transport OEMS

Activity Group Transportation equipment

CDP evaluates organizations engagement with their suppliers on climate change. Purchasing organizations have the potential to incentivize significant environmental changes through engagement with their suppliers. By evaluating supplier engagement and recognizing best practice, CDP aims to accelerate global action on supply chain emissions. This document presents your supplier engagement rating and helps you benchmark against your peers.

#### Your SER

#### Average performance







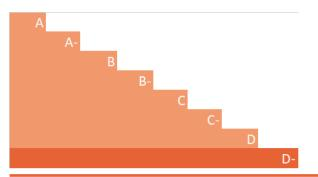


Transportation equipment

Asia

Global Average

#### UNDERSTANDING YOUR SCORE REPORT



SEOJINCAM received a D- which is in the Disclosure band. This is lower than the Asia regional average of C, and lower than the Transportation equipment sector average of B-.

**Leadership (A/A-):** Implementing current best practices **Management (B/B-):** Taking coordinated action on supplier engagement issues

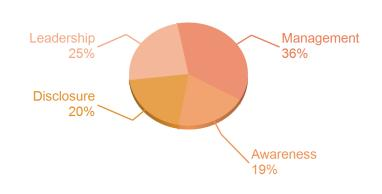
Awareness (C/C-): Knowledge of impacts on, and of, supplier engagement issues

**Disclosure (D/D-):** Transparent about supplier engagement issues

#### **ACTIVITY GROUP PERFORMANCE**

**Transportation equipment** 

Your company is amongst 20% of companies that reached Disclosure level in your Activity Group.



A sample of A-list companies from your Activity Group:

BMW AG

Hyundai Motor Co

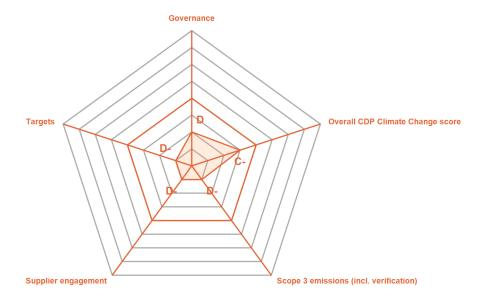
Temsa Skoda Sabancı Ulaşım Araçları A.Ş.

Volvo Car Group

## CDP SUPPLIER ENGAGEMENT RATING REPORT 2023

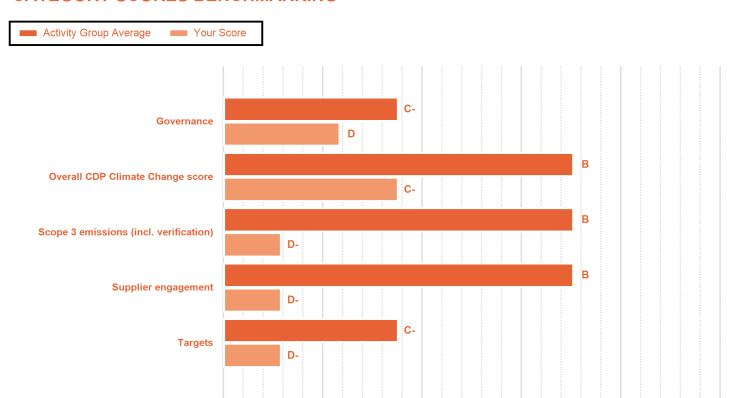


#### **CATEGORY SCORES**



Please download the 'CDP Supplier Engagement Rating Introduction' for more information on the category ratings.

#### **CATEGORY SCORES BENCHMARKING**



Each category rating in the bar chart represents the progression within each rating level. Rating categories are groupings of questions and are subgroups of the 2023 questionnaire. Weightings are applied to ratings to reflect the relative importance of each category to progress supplier engagement on climate change. To find out more about category weightings, please download the 'CDP Supplier Engagement Rating Methodology'